## BANGKOK RHVAC 2017

AND

BITEC, BANGKOK, THAILAND 7 - 10 SEPTEMBER 2017

# POST SHOW REPORT

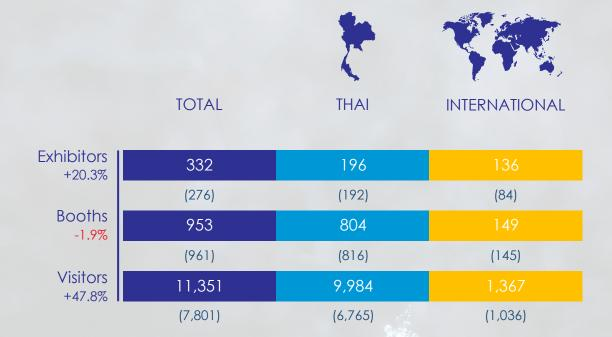








#### 1. STRUCTURAL DATA



### 2. VISITOR REGISTRATION

#### 2.1 ORIGIN OF VISITORS



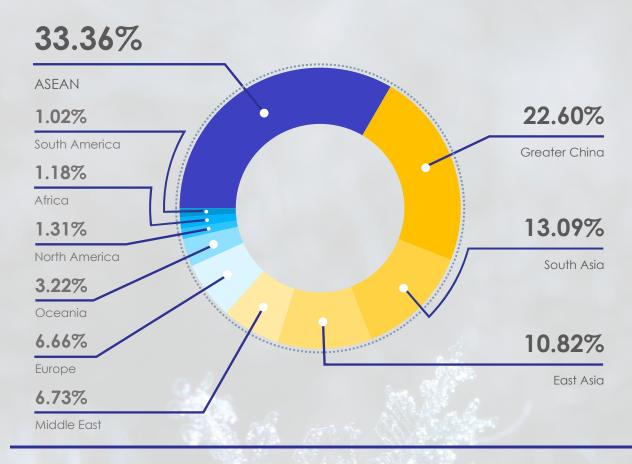
#### **NUMBER OF COUNTRIES:**

72

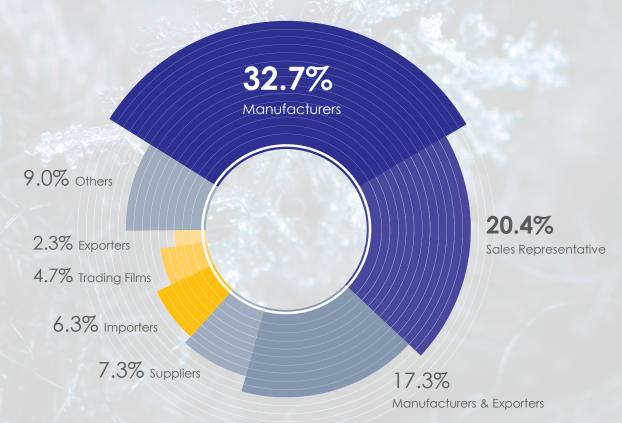
### TOP 10 COUNTRIES FOR INTERNATIONAL VISITORS

1	China
2	Malaysia
3	India
4	Japan
5	Vietnam
6	Singapore
7	Korea
8	Indonesia
9	Myanmar
10	Cambodia

#### STRUCTURE OF INTERNATIONAL VISITORS



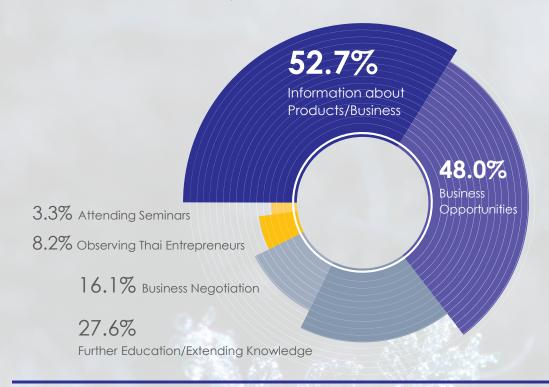
#### 2.2 TYPE OF TRADE VISITORS



#### 3. VISITOR SURVEY

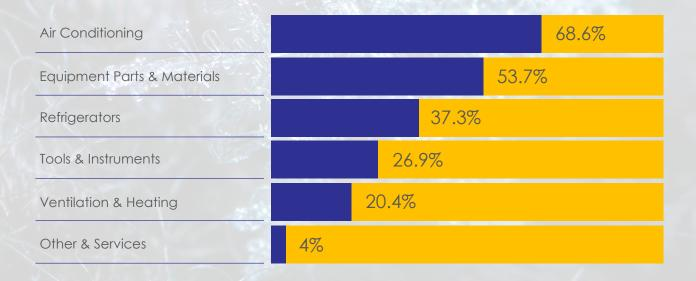
#### 3.1 MAIN REASON FOR VISIT

What are the main reasons for your visit to RHVAC 2017?



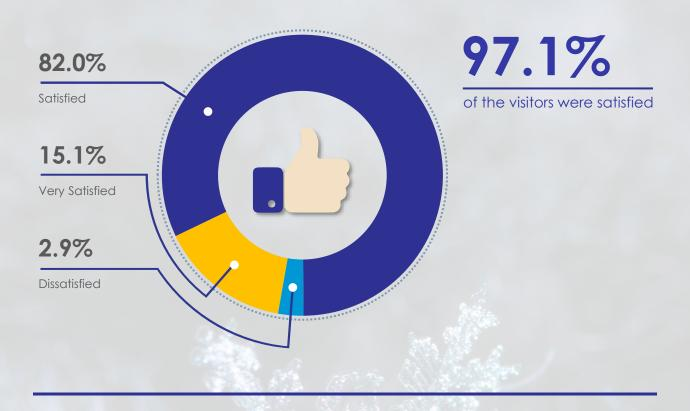
#### 3.2 PRODUCT GROUPS (main interest of visitors)

Which product groups mainly interest you at RHVAC 2017?



#### 3.3 SATISFACTION WITH EXHIBITS

Were you satisfied with the range of products/services presented at RHVAC 2017?



#### 3.4 INTENTION TO VISIT THE NEXT BANGKOK RHVAC

